



DSWD DROMIC Report #6 on the Effects of a Low Pressure Area (LPA) and Shear Line

as of 23 November 2023, 6PM

I. Situation Overview

On 16 November 2023, a landslide incident occurred in Brgy. Pong-on, Bontoc in the Province of Southern Leyte due to the effects of LPA and Shear Line.

On 17 November 2023, the effects of LPA and Shear Line were also reported in the Municipalities of Magarao, Camarines Sur, and San Miguel, Catanduanes. On the same day, several barangays in Ozamis City, Misamis Occidental also experienced flooding due to the effects of Shear Line.

On 20 November 2023, several municipalities in the provinces of Aklan and Capiz experienced flooding due to the effects of Shear Line.

On 21 November 2023, the provinces of Camarines Norte, Masbate, and Sorsogon in the Bicol Region and the provinces of Biliran, Eastern Samar, Northern Samar, Western Samar, and Southern Leyte in Eastern Visayas have reported the effects of Shear Line. On the same day, additional affected areas were reported in Western Visayas.

Issued on 22 November 2023 at 4:00 PM, the Shear Line continuously affects the eastern section of Southern Luzon while the Northeast Monsoon continuously affects the rest of Luzon.

Source: DOST-PAGASA Daily Weather Bulletin and DSWD Field Offices (FOs) V, VI, VII and VIII

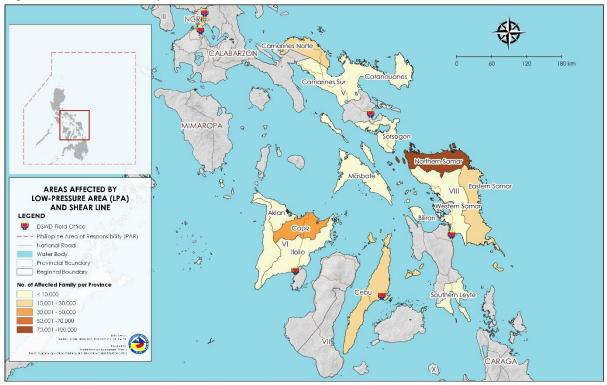


Figure 1. Areas affected by LPA and Shear Line





II. Status of Affected Areas and Population

A total of 238,482 families or 890,447 persons are affected in 1,128 barangays in Regions V, VI, VII, VIII and X (see Annex A).

III. Status of Displaced Population

a. Inside Evacuation Center

There are **16,840 families** or **68,689 persons** currently taking temporary shelter in **192 evacuation centers** in **Regions VI** and **VIII** (see Annex B).

b. Outside Evacuation Center

There are **9,580 families** or **42,683 persons** temporarily staying with their relatives and/or friends (see Annex C).

c. Total Displaced Population

There are **26,420 families** or **111,372 persons** displaced in **Regions VI** and **VIII** (see Annex D).

IV. Damaged Houses

A total of **230 houses** were damaged; of which **43 houses** are **totally damaged** and **187** are **partially damaged** in **Regions VI** and **VIII** (see Annex E).

V. Cost of DSWD Assistance Provided

A total of ₱50,528,974.10 worth of assistance was provided by DSWD to the affected families; of which, ₱50,428,974.10 are food and non-food items (FNIs) and ₱100,000.00 are financial assistance through Assistance to Individuals in Crisis Situations (AICS) (see Table 1).

	TOTAL COST OF ASSISTANCE (PHP)										
REGION /						DSWD					
PROVINCE /	Fo	od Items		Non-	Food Ite	ems			AIC		GRAND
MUNICIPALITY		FFP	Hygie	ne Kits	OTHE	R NON-FO	DD ITEMS	FNI TOTAL	AIG	5	TOTAL
MONION ALITY	Quantity	Cost	Quantity	Cost	Name	Quantity	Cost	TNITOTAL	Number of Beneficiaries	Cost	TOTAL
GRAND TOTAL	68,678	50,366,416.10	20	29,470.00	-	200	33,088.00	50,428,974.10	10	100,000.00	50,528,974.10
REGION V	14,702	10,761,131.93	-	-	-	200	33,088.00	10,794,219.93	-		10,794,219.93
Camarines Norte	4,151	3,065,359.64	-	-	-	-	-	3,065,359.64	-	-	3,065,359.64
Daet	347	258,515.00	-	-	-	-	-	258,515.00	-	-	258,515.00
Paracale	1,500	1,158,450.00	-	-	-	-	•	1,158,450.00	-	-	1,158,450.00
Talisay	504	442,592.64	-	-	-	-	•	442,592.64	-	-	442,592.64
Vinzons	1,800	1,205,802.00	-	-	-	-	•	1,205,802.00	-	-	1,205,802.00
Camarines Sur	4,146	2,956,203.42	-	-	-	-	•	2,956,203.42	-	-	2,956,203.42
Magarao	178	119,240.42	-	-	-	-	•	119,240.42	-	-	119,240.42
Pasacao	10	7,203.00	-	-	-	-	•	7,203.00	-	-	7,203.00
Sagñay	2,000	1,420,000.00	-	-	-	-	•	1,420,000.00	-	-	1,420,000.00
Sipocot	1,958	1,409,760.00	-	-	-	-	•	1,409,760.00	-	-	1,409,760.00
Catanduanes	2,109	1,466,353.01	-	-	-	-	•	1,466,353.01	-	-	1,466,353.01
San Miguel	500	388,500.00	-	-	-	-	•	388,500.00	-	-	388,500.00
Viga	1,609	1,077,853.01	-	-	-	-	•	1,077,853.01	-	-	1,077,853.01
Masbate	1,161	827,390.00	-	-	-	200	33,088.00	860,478.00	-	•	860,478.00
Mobo	500	334,945.00	-	-	-	-	-	334,945.00	-	-	334,945.00
Uson	661	492,445.00	-	-	-	200	33,088.00	525, 533.00	-	-	525,533.00
Sorsogon	3,135	2,445,825.86	-	-	-	-	•	2,445,825.86	-	•	2,445,825.86
Irosin	456	305,469.84	-	-	-	-	-	305,469.84	-	-	305,469.84
Juban	180	134,100.00	-	-	-	-	-	134,100.00	-	-	134,100.00
Matnog	1,999	1,567,176.02	-	-	-	-	-	1,567,176.02	-	-	1,567,176.02
Prieto Diaz	500	439,080.00	-	-	-	-	-	439,080.00	-	-	439,080.00
REGION VI	6,375	3,849,377.67	-	-	-	•		3,849,377.67	-		3,849,377.67

Table 1. Cost of DSWD Assistance Provided to Affected Families / Persons





					TOTA		ASSISTAN	CE (PHP)			
REGION /						DSWD			-		
PROVINCE /	Foo	od Items			Food Ite				AICS		GRAND
MUNICIPALITY		FFP	Hygie	ne Kits	OTHE	R NON-FOO	DD ITEMS	FNI TOTAL		-	TOTAL
	Quantity	Cost	Quantity	Cost	Name	Quantity	Cost		Number of Beneficiaries	Cost	
Aklan	658	348,740.00	-	-	-	-	-	348,740.00	-	-	348,740.00
Altavas	658	348,740.00	-	-	-	-	-	348,740.00	-	-	348,740.00
Antique	201	134,647.89	-	-	-	-	•	134,647.89	-	-	134,647.89
Culasi	201	134,647.89	-	-	-	-	-	134,647.89	-	-	134,647.89
Capiz	5,016	3,103,835.00	-	-	-	-	-	3,103,835.00	-	-	3,103,835.00
Cuartero	894	618,335.15	-	-	-	-	-	618,335.15	-	-	618,335.15
Jamindan	1,000	529,892.74	-	-	-	-	-	529,892.74	-	-	529,892.74
Mambusao	1,400	877,923.00	-	-	-	-	-	877,923.00	-	-	877,923.00
Panay	699	468,253.11	-	-	-	-	-	468, 253. 11	-	-	468,253.11
Sigma	1,000	597,885.00	-	-	-	-	-	597,885.00	-	-	597,885.00
Tapaz	23	11,546.00	-	-	-	-	-	11,546.00	-	-	11,546.00
lloilo	500	262,154.78	-	-	-	-	-	262,154.78	-	-	262,154.78
San Dionisio	500	262,154.78	-	-	-	-	-	262,154.78	-	-	262,154.78
REGION VII	350	187,299.00	-	•	-	-	-	187,299.00	-	-	187,299.00
Cebu	350	187,299.00	-	-	-	-		187,299.00	-	-	187,299.00
Catmon	350	187,299.00	-	-	-	-	-	187,299.00	-	-	187,299.00
REGION VIII	47,251	35,568,607.50	20	29,470.00	-	-	•	35,598,077.50	10	100,000.00	35,698,077.50
Biliran	92	71,051.60	-	-	-	-		71,051.60	-	-	71,051.60
Naval	92	71,051.60	-	-	-	-	-	71,051.60	-	-	71.051.60
Eastern Samar	7,514	5,630,856.54	-	-	-	-	-	5,630,856.54	-	-	5,630,856.54
Arteche	1,187	795,159.43	-	-	-	-	-	795,159.43	-	-	795,159.43
Dolores	2,000	1,567,860.00	-	-	-	-	-	1,567,860.00	-	-	1,567,860.00
Jipapad	1,500	1,175,895.00	-	-	-	-	-	1,175,895.00	-	-	1,175,895.00
Maslog	227	177,952.11	-	-	-	-	-	177,952.11	-	-	177,952.11
Oras	2,600	1,913,990.00	-	-	-	-	-	1,913,990.00	-	-	1,913,990.00
Northern Samar	32,508	24,590,895.52	20	29.470.00	-	-		24,620,365.52	10	100.000.00	24,720,365.52
Biri	1,000	783,930.00	-	-	-	-	-	783,930.00	-	-	783,930.00
Bobon	1.000	620.000.00	-	-	-	-	-	620,000.00	-	-	620,000,00
Capul	1,000	700,000.00	-	-	-	-	-	700,000.00	-	-	700,000.00
Catarman	10,100	7,860,645.52	20	29.470.00	-	-	-	7,890,115.52	10	100,000.00	7,990,115.52
Lavezares	1,008	705,600.00	-		-	-	-	705,600.00	-		705,600.00
Lope de Vega	1,500	1.050.000.00	-	-	-	-	-	1.050.000.00	-	-	1.050.000.00
San Antonio	1,000	783,930.00	-	-	-	-	-	783,930.00	-	-	783,930.00
San Vicente	1,000	533,000.00	-	-	-	-		533,000.00	-	-	533,000.00
Catubig	5,000	3,861,500.00	-	-	-	-	-	3.861,500.00	-	-	3,861,500.00
Laoang	2,000	1,567,860.00	-	-	-	-	-	1,567,860.00	-	-	1,567,860.00
Lapiniq	1,500	1,158,450.00	-	-	-	-		1,158,450.00	-	-	1,158,450.00
Las Navas	1,600	1,235,680.00	_	-	-	-	-	1,235,680.00	-	-	1,235,680.00
Mapanas	1,800	1,390,140.00	-	_	_	-	_	1,390,140.00	-	-	1,390,140.00
Palapag	1,000	772,300.00			-	-	-	772,300.00	-		772,300.00
San Roque	2,000	1,567,860.00			-	-	-	1.567,860.00			1,567,860.00
Western Samar	7,131	5,272,623.84	-	-	-	-		5,272,623.84	-		5,272,623.84
Calbayog City	1,480	1,036,000.00	-	-	-	-	•	1,036,000.00	-	-	1.036,000.00
Gandara	2,000	1,400,000.00	-		<u> </u>	-	-	1,400,000.00	-		1,030,000.00
San Jorge	2,000	1,693,653.90	-		-	-	-	1,693,653.90	-		1,693,653.90
Santa Margarita	2,193	1,142,969.94	-	-		-	-	1,142,969.94	-	-	1,142,969.94
Santa Marganta	1,400	1,142,969.94 3,180.00	-	-	-	-	-	3,180.00	-	-	3,180.00
					-		•		•	-	3,180.00
Bontoc	6	3,180.00	-	-	-	-	-	3,180.00	-	-	3,180.00

Note: See Annex F for the Total Cost of Humanitarian Assistance Provided to Affected Families / Persons

VI. Response Actions and Interventions

a. DSWD Prepositioned FNIs

	PREPOSITIO	RELEASED FFPs			
REGION / PROVINCE / MUNICIPALITY	QUANTITY (CUM)	COST	CITY / MUNICIPALITY	QTY	COST
GRAND TOTAL	59,542	42,836,646.82		15,732	12,757,432.83
REGION V	26,427	18,523,617.71		1,541	1,230,910.64
Municipality of Daet, Camarines Norte	2,000	1,490,000.00	Daet	347	258,515.00
Municipality of Mercedes, Camarines Norte	512	445,624.32		-	-
Municipality of Talisay, Camarines Norte	1,001	879,038.16	Talisay	504	442,592.64
Provincial Government of Camarines Sur	5,461	2,529,140.10		-	-
Municipality of Pasacao, Camarines Sur	461	401,235.96	Pasacao	10	7,203.00
Municipality of Sagñay, Camarines Sur	500	435,180.00		-	-
Provincial Government of Catanduanes	2,706	1,888,902.00		-	-
Municipality of San Miguel, Catanduanes	500	388,500.00	San Miguel	500	388,500.00
Provincial Government of Sorsogon	5,347	3,997,256.00		-	-
Municipality of Barcelona, Sorsogon	57	27,360.00		-	-
Municipality of Juban, Sorsogon	1,013	756,416.00	Juban	180	134,100.00
Municipality of Pilar, Sorsogon	500	245,000.00		-	-
Municipality of Prieto Diaz, Sorsogon	500	439,080.00	Prieto Diaz	500	439,080.00





	PREPOSITI	ONED FFPs	RELI	EASED FF	Ps
REGION / PROVINCE / MUNICIPALITY	QUANTITY (CUM)	COST	CITY / MUNICIPALITY	QTY	COST
DSWD Warehouse Matnog, Sorsogon	5,869	4,600,885.17		-	-
REGION VI	7,462	4,959,410.26		-	-
Municipality of Altavas, Aklan	842	446,260.00		-	-
Municipality of Culasi, Antique	1,700	1,138,813.00		-	-
Municipality of Cuartero, Capiz	1,065	713,432.85		-	-
Municipality of Dao, Capiz	1,945	1,449,025.00		-	-
Municipality of Dumalag, Capiz	400	212,000.00		-	-
Municipality of Panay, Capiz	769	515,145.41		-	-
Municipality of Pontevedra, Capiz	464	345,680.00		-	-
Municipality of Tapaz, Capiz	277	139,054.00		-	-
REGION VII	1,700	909,699.00		-	-
Municipality of Catmon, Cebu	500	279,699.00		-	-
Municipality of Madridejos, Cebu	1,200	630,000.00		-	-
REGION VIII	23,653	18,227,919.85		14,191	11,526,522.19
Municipality of Naval, Biliran	5,614	4,369,488.98	Naval	92	71,051.60
Municipality of Maripipi, Biliran	6	2,880.00		-	-
Municipality of Dolores, Eastern Samar	2,000	1,567,860.00	Dolores	2,000	1,567,860.00
Municipality of Jipapad, Eastern Samar	1,500	1,175,895.00	Jipapad	1,500	1,175,895.00
Municipality of Maslog, Eastern Samar	1,273	997,942.89	Maslog	227	177,952.11
Municipality of Taft, Eastern Samar	2,700	2,085,210.00	Taft	1,800	2,085,210.00
Municipality of Biri, Northern Samar	650	509,554.50	Biri	650	364,000.00
Municipality of Laoang, Northern Samar	2,978	2,334,543.54	Laoang	2,978	2,334,543.54
Municipality of San Roque, Northern Samar	2,000	1,567,860.00	San Roque	2,000	1,567,860.00
Calbayog City, Samar	1,480	1,036,000.00	Calbayog City	1,480	1,036,000.00
Municipality of Santa Margarita, Samar	1,458	1,142,969.94	Santa Margarita	1,458	1,142,969.94
Catbalogan City, Samar	1,500	1,175,895.00		-	-
Municipality of Bontoc, Southern Leyte	494	261,820.00	Bontoc	6	3,180.00
REGION X	300	216,000.00		-	-
Provincial Government of Misamis Occidental	300	216,000.00		-	-

Note: DSWD Prepositioned FNIs as of 23 November 2023, 4PM

Source: DSWD FOs

b. DSWD FNIs Augmentation to Field Offices

	REQUESTE	D FFPs	DISPATCHED FFPs			STATUS		
REGION	DATE	QTY	DATE	QTY	SOURCE	[In-Transit, Delivered]	DATE	
Region V	11/23/2023	100,000	-	-	NROC	-	-	
Region VIII	11/23/2023	100,000	-	-	VDRC	-	-	

Note: DSWD FNIs Augmentation to Field Offices as of 23 November 2023, 4PM

**First batch of FFPs is set to be dispatched on 23 Nov 2023

Source: DSWD-DRMB and DSWD-NRLMB

c. Stockpile and Standby Funds

			TOTAL		
OFFICE	STANDBY	FAMILY F	OOD PACKS	OTHER FOOD	STANDBY
OTTICE	FUNDS	QUANTITY	TOTAL COST	AND NON-FOOD	FUNDS &
				ITEMS (FNIs)	STOCKPILE
TOTAL	90,546,713.89	1,184,043	796,129,632.96	1,983,141,838.88	2,869,818,185.73
DSWD CO	10,451,867.54		-	-	10,451,867.54
NRLMB NROC	-	126,702	86,080,265.51	835,541,590.98	921,621,856.49
NRLMB VDRC	-	36,568	23,859,850.20	276,230,129.70	300,089,979.90
DSWD FO I	5,000,712.22	59,298	43,189,878.49	63,439,043.40	111,629,634.11
DSWD FO II	6,064,350.28	117,842	78,745,410.41	40,840,114.31	125,649,875.00
DSWD FO III	5,000,000.00	57,503	37,196,147.70	18,285,574.72	60,481,722.42
DSWD FO	5,492,710.00	81,556	54,825,563.63	34,342,181.59	94,660,455.22
CALABARZON	5,492,710.00	01,000	54,025,505.05	54,542,101.59	34,000,433.22
DSWD FO	5,000,000.00	82.374	71,391,600.00	38,705,903.15	115,097,503.15
MIMAROPA	3,000,000.00	02,074	71,001,000.00	30,703,303.13	110,007,000.10
DSWD FO V	5,000,000.00	112,112	80,270,036.46	126,310,083.65	211,580,120.11
DSWD FO VI	5,000,000.00	52,201	33,810,927.37	74,138,506.00	112,949,433.37
DSWD FO VII	5,000,000.00	64,975	28,958,745.88	49,572,946.04	83,531,691.92
DSWD FO VIII	5,000,000.00	83,986	55,589,779.59	59,477,209.63	120,066,989.22
DSWD FO IX	5,000,000.00	42,902	21,880,822.53	90,690,455.17	117,571,277.70





			TOTAL			
OFFICE	STANDBY	FAMILY F	OOD PACKS	OTHER FOOD	STANDBY	
OTTICE	FUNDS	QUANTITY	TOTAL COST	AND NON-FOOD ITEMS (FNIs)	FUNDS & STOCKPILE	
DSWD FO X	4,196,919.15	37,546	25,342,354.05	65,606,516.87	95,145,790.07	
DSWD FO XI	5,000,000.00	38,402	22,446,302.06	46,045,418.71	73,491,720.77	
DSWD FO XII	5,000,000.00	51,307	36,131,471.97	56,507,981.01	97,639,452.98	
DSWD FO CARAGA	5,000,000.00	81,500	56,108,229.45	39,680,707.30	100,788,936.75	
DSWD FO NCR	4,902,936.70	6,847	4,586,736.83	12,361,686.80	21,851,360.33	
DSWD FO CAR	4,437,218.00	50,422	35,715,510.83	55,365,789.85	95,518,518.68	

Note: The Inventory Summary is as 23 November 2023, 4PM.

1. Standby Funds

Source: DSWD-DRMB and DSWD-NRLMB

- ₱10.45 million Quick Response Fund (QRF) at the DSWD Central Office.
- ₱80.09 million available in DSWD FOs which may support the relief needs of the families affected by the LPA and Shear Line through inter-FO augmentation.

2. Prepositioned FFPs and Other Relief Items

- 163,270 FFPs available in Disaster Response Centers; of which, 126,702 FFPs are at the National Resource Operations Center (NROC), Pasay City and 36,568 FFPs are at the Visayas Disaster Resource Center (VDRC), Mandaue City.
- 1,020,773 FFPs in DSWD FOs which may support the relief needs of the families affected by the LPA and Shear Line through inter-FO augmentation.
- ₱1.98 billion worth of other FNIs at NROC, VDRC, and DSWD FO warehouses.

a. Food and Non-food Items (FNIs)

DSWD V

DATE	SITUATIONS / ACTIONS UNDERTAKEN
23 November 2023	DSWD FO V distributed FFPs to Mercedes, Camarines Norte and Mobo, Masbate
	DSWD FO V delivered FFPs to Viga, Catanduanes.
22 November 2023	 DSWD FO V delivered FFPs to the following municipalities: Sipocot in Camarines Sur Mobo in Masbate Daet in Camarines Norte Prieto Diaz and Irosin in Sorsogon
21 November 2023	 DSWD FO V distributed FFPS to the affected families, including fisherfolks, in Vinzons, Camarines Norte. DSWD FO V distributed FFPS to the affected families in Uson, Masbate.
20 November 2023	 DSWD FO V delivered 6,514 FFPs as augmentation support to the LGU of Mercedes, Camarines Norte intended for distribution to the families affected, including fisher folks, by the effects of Shear Line.
19 November 2023	 DSWD FO V through the Disaster Response Management Division (DRMD) and the Municipal Action Team (MAT) in Pasacao and in coordination with LGU of Pasacao, provided hot meals and lunch to the 22 stranded passengers in Pasacao Port, Camarines Sur.





DSWD VI

DATE	SITUATIONS / ACTIONS UNDERTAKEN
22 November	• DSWD FO VI distributed FFPs to the affected families and persons in
2023	Western Visayas.
21 November	• DSWD FO VI distributed FFPs to the affected families and persons in
2023	Altavas, Aklan.

DSWD VIII

DATE	SITUATIONS / ACTIONS UNDERTAKEN
23 November 2023	 DSWD FO VIII in coordination with the concerned LGUs and the Philippine National Police (PNP), facilitated the distribution of FFPs to the following areas: Arteche, Eastern Samar Jipapad, Eastern Samar Calbayog, Samar Catarman, Northern Samar DSWD FO VIII released FFPs to the following areas: Bobon, Lavezares, Catubig, Las Navas, Palapag, Catarman and Lapinig in Northern Samar Oras, Eastern Samar
22 November 2023	 DSWD FO VIII released FFPs to the following municipalities: Lope De Vega, Northern Samar San Antonio, Northern Samar Biri, Northern Samar Capul, Northern Samar San Vicente, Northern Samar Laoang, Northern Samar San Roque, Northern Samar DSWD FO VIII distributed FFPs to the affected families in Dolores, Eastern Samar and Sta. Margarita, Samar DSWD FO VIII facilitated the augmentation of FFPs and distribution of hygiene kits to the LGU of Catarman.
21 November 2023	 DSWD FO VIII facilitated the provision of FFPs to the affected families in the municipalities of Jipapad and Arteche in Eastern Samar. DSWD FO VIII distributed FFPs to the following municipalities: Maslog and Oras in Eastern Samar; Sta. Margarita, San Jorge and Calbayog City in Samar; and, Mapanas in Northern Samar. DSWD FO VIII facilitated the preposition of FFPs in Taft, Eastern Samar for possible relief augmentation to the affected LGUs.
20 November 2023	 DSWD FO VIII distributed FFPs to the displaced families in Gandara, Samar. DSWD FO VIII prepositioned FFPs in Taft, Eastern Samar.
18 November 2023	DSWD FO VIII prepositioned FNIs in the following municipalities: LGU RELIEF ITEM Northern Samar 3,000 FFPs Bato, Leyte 1,500 FFPs Hilongos, Leyte 3,000 FFPs
16 November 2023	• DSWD FO VIII facilitated the distribution of FFPs to the affected families and individuals in Bontoc, Southern Leyte.

b. Internally Displaced Person (IDP) Protection

DSWD VIII

DATE	SITUATIONS / ACTIONS UNDERTAKEN
22 November	DSWD FO VIII maintains close coordination with the Municipal Disaster
2023	Risk Reduction and Management Office (MDRRMO) and the Municipal
	Social Welfare and Development Office (MSWDO) of the LGU of





DATE	SITUATIONS / ACTIONS UNDERTAKEN
	Bontoc, Southern Leyte for the conduct of assessment and profiling of
	the affected families and individuals.
18 November	• DSWD FO VIII facilitated the provision Psychosocial First Aid (PFA) to
2023	the affected families and individuals in coordination with the MSWDO
	of the LGU of Bontoc, Southern Leyte.

c. Other Activities

DSWD DRMG

DATE	SITUATIONS / ACTIONS UNDERTAKEN				
23 November 2023	 DRMB closely coordinated with DOST-PAGASA for significant weather updates and other related information relative to the LPA and Shear Line. All DRMB Quick Response Team (QRT) members and emergency equipment were on standby and ready for deployment. NRLMB ensured the replenishment and availability of FNIs for resource augmentation to DSWD FOs as need arises. NRLMB continuously repacked goods for possible augmentation. 				

DSWD FO MIMAROPA

DATE	SITUATIONS / ACTIONS UNDERTAKEN			
18 November 2023	DSWD FO MIMAROPA issued a memorandum for the activation of the on-call status of QRTs on the possible effects of LPA and Shear Line. DSWD FO MIMAROPA maintained monitoring of daily local weather conditions through bulletins, warnings, and other advisories issued by DOST-PAGASA, DENR-MGB, and other surveillance agencies.			
16 November 2023	• DSWD FO MIMAROPA attended the Pre-Disaster Risk Assessment (PDRA) Meeting.			
15 November 2023	 DSWD FO MIMAROPA alerted the Social Welfare and Development (SWAD) Team Offices to monitor daily local weather conditions and related eventualities, and ensure the provision of information to all concerned offices, divisions, sections, and units. DSWD FO MIMAROPA's expanded QRTs were placed on on-call status together with special projects staff on a 24/7 basis for possible activation of the Operations Center to respond in case of any untoward incidents and eventualities are reported. The Information and Communications Technology Management Section (ICTMS) of DSWD FO MIMAROPA remained on standby to ensure the availability of a robust communication system. DSWD FO MIMAROPA closely coordinated with the Office of Civil Defense (OCD) and Regional Disaster Risk Reduction and Management Council (RDRRMC) MIMAROPA to monitor the areas that may be affected by the weather disturbance, establish response mechanisms, and gather other related updates. 			

DSWD FO V

DATE	SITUATIONS / ACTIONS UNDERTAKEN				
23 November 2023	 DSWD FO V maintains close coordination with the Provincial, City, and Municipal SWADTs, LDRRMOs, and LSWDOs in monitoring their respective areas of responsibility (AORs). DSWD FO V maintains monitoring of daily weather updates and disseminates the necessary information to QRTs, P/C/M/SWADTs. DSWD FO V ensures the availability of FNIs. 				
19 November 2023	 DSWD FO V Regional Director Norman Laurio issued a standby order to the Regional Quick Response Team. 				
18 November 2023	 DSWD FO V through its Disaster Response Management Division (DRMD), Regional QRTs, and SWAD Team Leaders conducted monitoring of weather updates in their respective areas of responsibility 				





DATE	SITUATIONS / ACTIONS UNDERTAKEN			
	 (AORs) and closely coordinated with Local Disaster Risk Reduction and Management Offices (LDRRMOs) and Local Social Welfare and Development Offices (LSWDOs) for significant updates. DSWD FO V ensured the availability of FNIs. The QRT members of DSWD FO V were alerted to be on standby for possible deployment. 			
14 November 2023	 DSWD FO V Regional Director Normal S. Laurio attended the PDRA Meeting for the preparedness measure on the possible effects of LPA and Shear Line organized by the Bicol RDRRMC at the OCD Region V. 			

DSWD FO VI

DATE	SITUATIONS / ACTIONS UNDERTAKEN				
23 November 2023	• DSWD FO VI through its DRMD maintains close coordination with the concerned LGUs for significant updates and any requests for relief augmentation.				

DSWD FO VII

DATE				
DATE	SITUATIONS / ACTIONS UNDERTAKEN			
22 November 2023	 DSWD FO VII through its DRMD-Disaster Response Information Management Section (DRIMS) maintained close monitoring of the latest weather updates and coordination with the Provincial/City/Municipal Action Teams (P/C/MATs) and other concerned offices for significant updates. 			
18 November 2023	 DSWD FO VII through its DRMD was on standby for possible deployment. DSWD FO VII continuously conducted repacking of FFPs at the Regional Warehouse through the community volunteers from Don Sergio Osmeña National High School. DSWD FO VII constantly attended the daily weather update meetings with PAGASA, RDRRMC, and other member agencies. 			
16 November 2023	The QRT members of DSWD FO VII including P/C/MATs and SWAD Team Leaders were on standby for possible deployment.			
14 November 2023	 DSWD FO VII together with the members of the RDRRMC attended and presented their respective preparedness measures on the current weather conditions during the PDRA Meeting. 			

DSWD FO VIII

DATE	SITUATIONS / ACTIONS UNDERTAKEN				
22 November 2023	 DSWD FO VIII Regional Director Grace Q. Subong spearheaded a meeting where Strategies, Roles, and Functions of the deployed DSWD staff and other instructions of the DSWD Secretary were discussed. DSWD FO VIII coordinated with the Office of Civil Defense for the transportation of FFPs to the affected families in Northern Samar. DSWD FO VIII deployed additional staff for the relief operation in Northern Samar. DSWD FO VIII through its DRMD maintains close coordination with the affected LGUs, through their respective MDRRMOs and MSWDOs, and other concerned offices for significant updates and any requests for relief augmentation. The QRT of DSWD FO VIII is alert mode and ready for deployment. DSWD FO VIII ensures the availability of FNIs. DSWD FO VIII maintains close monitoring of daily weather update. DSWD FO VIII deployed staff in the provinces of Samar and Northern Samar. 				





22 November 2023	 DSWD FO VIII facilitated the provision of financial assistance through the Assistance to Individuals in Crisis Situation to the affected families in Catarman, Northern Samar.
21 November 2023	 DSWD FO VII through its DRMD conducted an Emergency Meeting relative to the flooding Incidents brought by the Shear Line in Eastern Visayas with the Sub-Field Office Staff in different Provinces for immediate provision of relief augmentation to the affected LGUs. DSWD FO VIII conducted a meeting participated by the Regional Director, Assistant Regional Director for Administration, DRMD Chief and its Sections heads to discuss the Department's response actions to the affected LGUs. DSWD FO VIII facilitated the response cluster meeting with other lead agencies. DSWD FO VIII with its Sub-Field Offices in different provinces conducted a Disaster Response Meeting for immediate provision of rielf assistance to the affected families.
19 November 2023	 DSWD FO VIII Regional Director Grace Subong spearheaded the conduct of on-site inspection in the Municipalities of Sta. Margarita and Gandara in Samar as a preparedness measure for the possible effects of LPA and Shear Line. DSWD FO VIII staff were on skeletal duty at the Regional Resource Operations Center (RROC) to closely monitor the LGU activities in response to the effects of LPA and Shear Line.
18 November 2023	 DSWD FO VIII referred the affected families to its Crisis Intervention Section (CIS) for possible provision of financial assistance through Assistance to Individuals in Crisis Situations (AICS). DSWD FO VIII maintained daily monitoring of the possible effects of the weather disturbance. The QRT members of DSWD FO VIII were alerted to be on standby for possible deployment.
17 November 2023	• DSWD FO VIII attended the PDRA Meeting together with the other response cluster member agencies.

DSWD FO X

DATE	SITUATIONS / ACTIONS UNDERTAKEN
23 November	 DSWD FO X ensures the availability of FNIs.
2023	 DSWD FO X through its Disaster Response Management Division maintains close coordination with the concerned LGU, through the CSWDO and CDRRMO, for significant updates and augmentation requests.

DSWD FO CARAGA

DATE	SITUATIONS / ACTIONS UNDERTAKEN
17 November 2023	 DSWD FO Caraga advised its SWAD Team Leaders to monitor their respective AORs, continuously coordinate with the LGUs, and provide updates on the current weather conditions. The QRT members of DSWD FO Caraga were on standby for possible deployment.





Annexes

Annex A. Number of Affected Families / Persons

	NUMBER OF AFFECTED		
REGION / PROVINCE / MUNICIPALITY	Barangays	Families	Persons
GRAND TOTAL	1,128	238,482	890,447
REGION V	348	42,940	177,649
Camarines Norte	25	13,259	66,295
Daet	-	347	1,735
Mercedes	-	5,814	29,070
Paracale	10	1,500	7,500
Talisay	5	504	2,520
Vinzons	10	5,094	25,470
Camarines Sur	133	16,856	50,141
Caramoan	49	6,898	15,162
Lupi	4	374	1,732
Magarao	9	168	840
Pasacao	-	3	22
Sagñay	18	1,905	9,525
Sipocot	7	2,458	7,634
Tinambac	46	5,050	15,226
Catanduanes	40	2,437	9,572
San Miguel	9	828	1,527
Viga	31	1,609	8,045
Masbate	79	6,694	33,360
Batuan	14	1,530	7,650
Dimasalang	2	7	29
City of Masbate	25	1,934	9,640
Mobo	12	1,030	5,150
Palanas	2	42	136
San Pascual	22	1,490	7,450
Uson	2	661	3,305
Sorsogon	71	3,694	18,281
Barcelona	3	8	18
Bulan	4	41	148
Gubat	4	126	619
Irosin	13	457	2,285





	NUMBER OF AFFECTED		
REGION / PROVINCE / MUNICIPALITY	Barangays	Families	Persons
Juban	4	60	223
Matnog	24	2,132	10,660
Pilar	9	185	925
Prieto Diaz	10	685	3,403
REGION VI	164	37,965	147,510
Aklan	17	753	2,904
Altavas	12	695	2,691
Balete	5	58	213
Antique	1	201	1,005
Culasi	1	201	1,005
Capiz	136	32,984	127,685
Cuartero	9	894	3,806
Dao	3	17	52
Dumalag	8	275	685
Jamindan	18	2,498	12,471
Ma-ayon	32	11,252	46,891
Mambusao	26	14,660	49,536
Panay	6	699	3,352
Panitan	10	142	701
Pontevedra	6	484	1,985
Sigma	15	2,040	8,107
Tapaz	3	23	99
lloilo	10	4,027	15,916
San Dionisio	10	4,027	15,916
REGION VII	6	15,551	16,806
Bohol	-	2,918	2,918
Pres. Carlos P. Garcia (Pitogo)	-	2,918	2,918
Cebu	6	12,633	13,888
Catmon	6	393	1,648
Madridejos	-	12,240	12,240
REGION VIII	604	141,861	547,818
Biliran	9	162	583
Naval	7	137	482
Cabucgayan	1	23	98
Maripipi	1	2	3





		NUMBER OF AFFECTED	
REGION / PROVINCE / MUNICIPALITY	Barangays	Families	Persons
Eastern Samar	105	23,298	82,699
Arteche	20	4,745	17,657
Can-Avid	8	117	575
Dolores	26	8,008	25,240
Jipapad	13	2,715	9,913
Maslog	7	1,691	6,446
Oras	26	4,791	18,662
San Julian	1	1	1
San Policarpo	1	93	413
Sulat	1	107	445
Taft	1	787	2,339
Maydolong	1	243	1,008
Northern Samar	400	107,781	422,495
Biri	1	180	720
Bobon	18	7,223	28,500
Capul	5	43	160
Catarman	55	27,222	104,578
Lavezares	9	1,008	4,032
Lope de Vega	22	4,189	14,886
Mondragon	23	9,991	39,964
Rosario	11	3,375	13,500
San Isidro	1	59	236
San Jose	15	1,739	6,721
Victoria	6	265	1,119
Catubig	47	5,316	26,328
Gamay	14	2,715	10,860
Laoang	30	8,502	36, 125
Lapinig	15	3,308	13,119
Las Navas	26	6,622	26,488
Mapanas	13	1,800	7,200
Palapag	21	4,540	18,067
Pambujan	26	9,428	24,151
San Roque	16	7,433	34,449
Silvino Lobos	26	2,823	11,292
Western Samar	89	10,614	42,023





REGION / PROVINCE / MUNICIPALITY		NUMBER OF AFFECTED				
REGION / PROVINCE / MUNICIPALITY	Barangays	Families	Persons			
Calbayog City	29	3,673	14,692			
Gandara	18	2,383	10,371			
San Jorge	22	2,193	7,821			
Santa Margarita	9	1,613	5,870			
City of Catbalogan	1	21	105			
Motiong	2	41	235			
Paranas (Wright)	8	690	2,929			
Southern Leyte	1	6	18			
Bontoc	1	6	18			
REGION X	6	165	664			
Misamis Occidental	6	165	664			
Ozamis City	6	165	664			

Note: The affected population in Daet and Mercedes, Camarines Norte are farmers and fisher folks while the affected population in Pasacao, Camarines Sur are strandees.

*The affected individuals in the municipalities of Pres. Carlos P. Garcia (Pitogo), Bohol and Madridejos, Cebu are fisherfolks.

*Ongoing assessment and validation being conducted.

Source: DSWD FOs

Annex B. Number of Displaced Families / Persons Inside Evacuation Center

			NUMBER OF DISPLACED			
REGION / PROVINCE / MUNICIPALITY	NUMBER OF EVACUATION CENTERS (ECs)		INSIDE ECs			
REGION / FROMINCE / MONICIPALITY	CENTER	3 (ECS)	Fam	ilies	Pers	ons
	CUM	NOW	CUM	NOW	CUM	NOW
GRAND TOTAL	278	192	22,028	16,840	87,262	68,689
REGION V	15	-	273	-	930	-
Masbate	6	-	178	-	594	-
Dimasalang	1	-	6	-	24	-
Palanas	3	-	42	-	136	-
Uson	2	-	130	-	434	-
Sorsogon	9	-	95	-	336	-
Bulan	4	-	40	-	143	-
Gubat	2	-	10	-	40	-
Juban	3	-	45	-	153	-
REGION VI	67	44	1,074	472	4,170	1,758
Aklan	3	-	47	-	173	-
Altavas	1	-	6	-	21	-
Balete	2	-	41	-	152	-





			NUMBER OF DISPLACED				
REGION / PROVINCE / MUNICIPALITY	CENTERS				INSIDE ECs		
			Famil			Persons	
	CUM	NOW	CUM	NOW	CUM	NOW	
Capiz	64	44	1,027	472	3,997	1,758	
Cuartero	3	2	18	9	55	28	
Dao	4	4	17	17	52	52	
Dumalag	4	-	187	-	435	-	
Jamindan	13	-	331	-	1,637	-	
Mambusao	31	31	379	379	1,431	1,431	
Panay	2	2	10	10	39	39	
Panitan	1	-	28	-	140	-	
Pontevedra	4	4	41	41	151	151	
Sigma	1	1	16	16	57	57	
REGION VIII	195	148	20,516	16,368	81,498	66,931	
Biliran	7	1	162	1	583	1	
Naval	4	-	137	-	482	-	
Cabucgayan	1	-	23	-	98	-	
Maripipi	2	1	2	1	3	1	
Eastern Samar	25	-	1,775	-	6,092	-	
Arteche	16	-	1,117	-	4,413	-	
Jipapad	3	-	375	-	708	-	
Maslog	6	-	283	-	971	-	
Northern Samar	146	145	16,367	16,359	66,933	66,904	
Biri	1	1	180	180	720	720	
Capul	1	1	1	1	3	3	
Catarman	21	21	2,543	2,543	10,322	10,322	
Lope de Vega	11	10	168	160	582	553	
Mondragon	17	17	1,440	1,440	5,760	5,760	
Rosario	23	23	2,279	2,279	9,116	9,116	
San Jose	15	15	1,739	1,739	6,721	6,721	
Catubig	5	5	37	37	114	114	
Gamay	2	2	187	187	642	642	
Laoang	2	2	99	99	226	226	
Lapinig	15	15	3,288	3,288	13,072	13,072	
Las Navas	1	1	60	60	240	240	
Palapag	10	10	945	945	3,792	3,792	





REGION / PROVINCE / MUNICIPALITY		NUMBER OF EVACUATION CENTERS (ECs)		NUMBER OF		
REGION / PROVINCE / MUNICIPALITY	GENTER	3 (ECS)	Fam	ilies	Pers	ons
	CUM	NOW	CUM	NOW	CUM	NOW
Pambujan	3	3	28	28	117	117
San Roque	18	18	1,969	1,969	<i>8,4</i> 86	8,486
Silvino Lobos	1	1	1,404	1,404	7,020	7,020
Western Samar	16	1	2,206	2	7,872	8
San Jorge	14	-	2,193	-	7,821	-
Santa Margarita	1	1	2	2	8	8
City of Catbalogan	1	-	11	-	43	-
Southern Leyte	1	1	6	6	18	18
Bontoc	1	1	6	6	18	18
REGION X	1	-	165	-	664	-
Misamis Occidental	1	-	165	-	664	-
Ozamis City	1	-	165	-	664	-

Note: Ongoing assessment and validation being conducted

Source: DSWD FOs

Annex C. Number of Displaced Families / Persons Outside Evacuation Center

	NUMBER OF DISPLACED					
REGION / PROVINCE / MUNICIPALITY	OUTSIDE ECs					
REGION / PROVINCE / MONICIPALITI	Families	S	Perso	ons		
	CUM	NOW	CUM	NOW		
GRAND TOTAL	13,629	9,580	60,565	42,683		
REGION V	1	-	4	-		
Sorsogon	1	-	4	-		
Gubat	1	-	4	-		
REGION VI	4,105	1,748	18,200	6,712		
Aklan	45	-	156	-		
Altavas	28	-	95	-		
Balete	17	-	61	-		
Antique	13	-	63	-		
Culasi	13	-	63	-		
Capiz	4,047	1,748	17,981	6,712		
Cuartero	19	6	53	7		
Dumalag	88	-	250	-		





		NUMBER OF DISPLACED				
REGION / PROVINCE / MUNICIPALITY	OUTSIDE ECs					
REGION / FROVINCE / MONICIFALITI	Fam	ilies	Persons			
	CUM	NOW	CUM	NOW		
Jamindan	2,167	-	10,834	-		
Mambusao	1,051	1,051	3,785	3,785		
Panay	16	16	77	77		
Panitan	114	106	561	521		
Pontevedra	443	443	1,834	1,834		
Sigma	126	126	488	488		
Тараz	23	-	99	-		
REGION VIII	9,523	7,832	42,361	35,971		
Eastern Samar	1,681	-	6,328	-		
Arteche	70	-	279	-		
Dolores	1,504	-	5,604	-		
Sulat	107	-	445	-		
Northern Samar	6,939	6,939	32,949	32,949		
Catarman	15	15	70	70		
Lope de Vega	10	10	40	40		
Mondragon	1,608	1,608	6,432	6,432		
Victoria	3	3	12	12		
Catubig	5,279	5,279	26,328	26,328		
Lapinig	20	20	47	47		
San Roque	4	4	20	20		
Western Samar	903	893	3,084	3,022		
Santa Margarita	893	893	3,022	3,022		
City of Catbalogan	10	-	62	-		

Note: Ongoing assessment and validation being conducted

Source: DSWD FOs

Annex D. Total Number of Displaced Families / Persons

	NUMBER OF DISPLACED				
REGION / PROVINCE / MUNICIPALITY	TOTAL				
REGION / PROVINCE / MONICIPALITY	Families		Persons		
	CUM	NOW	CUM	NOW	
GRAND TOTAL	35,657	26,420	147,827	111,372	
REGION V	274	-	934	-	





	NUMBER OF DISPLACED				
REGION / PROVINCE / MUNICIPALITY		тот/			
	E Familie CUM	NOW	Perso CUM	NOW	
Masbate	178		594		
Dimasalang	6	-	24	-	
Palanas	42	-	136	-	
Uson	130	-	434	-	
Sorsogon	96	-	340	-	
Bulan	40	-	143	-	
Gubat	11	-	44	-	
Juban	45	-	153	-	
REGION VI	5,179	2,220	22,370	8,470	
Aklan	92	-	329	-	
Altavas	34	-	116	-	
Balete	58	-	213	-	
Antique	13	-	63	-	
Culasi	13	-	63	-	
Capiz	5,074	2,220	21,978	8,470	
Cuartero	37	15	108	35	
Dao	17	17	52	52	
Dumalag	275	-	685	-	
Jamindan	2,498	-	12,471	-	
Mambusao	1,430	1,430	5,216	5,216	
Panay	26	26	116	116	
Panitan	142	106	701	521	
Pontevedra	484	484	1,985	1,985	
Sigma	142	142	545	545	
Тараz	23	-	99	-	
	30,039	24,200	123,859	102,902	
Biliran	162	1	583	1	
Naval	137	-	482	-	
Cabucgayan	23	-	98	-	
Maripipi	2	1	3	1	





	NUMBER OF DISPLACED				
REGION / PROVINCE / MUNICIPALITY	TOTAL				
	Fami		Pers		
	CUM	NOW	CUM	NOW	
Eastern Samar	3,456	-	12,420	-	
Arteche	1,187	-	4,692	-	
Dolores	1,504	-	5,604	-	
Jipapad	375	-	708	-	
Maslog	283	-	971	-	
Sulat	107	-	445	-	
Northern Samar	23,306	23,298	99,882	99,853	
Biri	180	180	720	720	
Capul	1	1	3	3	
Catarman	2,558	2,558	10,392	10,392	
Lope de Vega	178	170	622	593	
Mondragon	3,048	3,048	12,192	12,192	
Rosario	2,279	2,279	9,116	9,116	
San Jose	1,739	1,739	6,721	6,721	
Victoria	3	3	12	12	
Catubig	5,316	5,316	26,442	26,442	
Gamay	187	187	642	642	
Laoang	99	99	226	226	
Lapinig	3,308	3,308	13,119	13,119	
Las Navas	60	60	240	240	
Palapag	945	945	3,792	3,792	
Pambujan	28	28	117	117	
San Roque	1,973	1,973	8,506	8,506	
Silvino Lobos	1,404	1,404	7,020	7,020	
Western Samar	3,109	895	10,956	3,030	
San Jorge	2,193	-	7,821	-	
Santa Margarita	895	895	3,030	3,030	
City of Catbalogan	21	-	105	-	
Southern Leyte	6	6	18	18	
Bontoc	6	6	18	18	





REGION / PROVINCE / MUNICIPALITY	NUMBER OF DISPLACED				
	TOTAL				
REGION / FROVINCE / MONICIPALITY	Fam	Families		sons	
	CUM	NOW	CUM	NOW	
REGION X	165	-	664	-	
Misamis Occidental	165	-	664	-	
Ozamis City	165	-	664	-	

Note: Ongoing assessment and validation being conducted

Source: DSWD FOs

Annex E. Number of Damaged Houses

N	NO. OF DAMAGED HOUSES				
Total	Totally	Partially			
230	43	187			
1	-	1			
1	-	1			
1	-	1			
229	43	186			
	-	-			
223	43	180			
3	-	3			
4	4	-			
216	39	177			
6	-	6			
6	-	6			
	Total 230 1 1 1 1 229 223 3 4	Total Totally 230 43 1 - 1 - 1 - 1 - 1 - 1 - 229 43 - - 223 43 3 - 4 4			

Note: Ongoing assessment and validation being conducted

Source: DSWD FOs

Annex F. Cost of Assistance Provided to Affected Families / Persons

REGION / PROVINCE / MUNICIPALITY	COST OF ASSISTANCE					
	DSWD TOTAL WITH AICS	LGUs	NGOs	OTHERS	GRAND TOTAL	
GRAND TOTAL	50,528,974.10	941,616.00	-	-	51,370,590.10	
REGION V	10,794,219.93	960.00	-	-	10,795,179.93	
Camarines Norte	3,065,359.64	-	-	-	3,065,359.64	
Daet	258,515.00	-	-	-	258,515.00	
Paracale	1,158,450.00	-	-	-	1,158,450.00	
Talisay	442,592.64	-	-	-	442,592.64	





REGION / PROVINCE / MUNICIPALITY	COST OF ASSISTANCE				
	DSWD TOTAL WITH AICS	LGUs	NGOs	OTHERS	GRAND TOTAL
Vinzons	1,205,802.00	-	-	-	1,205,802.00
Camarines Sur	2,956,203.42	960.00	-	-	2,957,163.42
Magarao	119,240.42	-	-	-	119,240.42
Pasacao	7,203.00	960.00	-	-	8,163.00
Sagñay	1,420,000.00	-	-	-	1,420,000.00
Sipocot	1,409,760.00	-	-	-	1,409,760.00
Catanduanes	1,466,353.01	-	-	-	1,466,353.01
San Miguel	388,500.00	-	-	-	388,500.00
Viga	1,077,853.01	-	-	-	1,077,853.01
Masbate	860,478.00	-	-	-	860,478.00
Mobo	334,945.00	-	-	-	334,945.00
Uson	525,533.00	-	-	-	525,533.00
Sorsogon	2,445,825.86	-	-	-	2,445,825.86
Irosin	305,469.84	-	-	-	305,469.84
Juban	134,100.00	-	-	-	134,100.00
Matnog	1,567,176.02	-	-	-	1,567,176.02
Prieto Diaz	439,080.00	-	-	-	439,080.00
REGION VI	3,849,377.67	46,200.00	-	-	3,895,577.67
Aklan	348,740.00	-	-	-	348,740.00
Altavas	348,740.00	-	-	-	348,740.00
Antique	134,647.89	-	-	-	134,647.89
Culasi	134,647.89	-	-	-	134,647.89
Capiz	3,103,835.00	46,200.00	-	-	3,150,035.00
Cuartero	618,335.15	46,200.00	-	-	664,535.15
Jamindan	529,892.74	-	-	-	529,892.74
Mambusao	877,923.00	-	-	-	877,923.00
Panay	468,253.11	-	-	-	468,253.11
Sigma	597,885.00	-	-	-	597,885.00
Tapaz	11,546.00	-	-	-	11,546.00
lloilo	262,154.78	-	-	-	262,154.78
San Dionisio	262,154.78	-	-	-	262,154.78
REGION VII	187,299.00	44,456.00	-	-	231,755.00
Cebu	187,299.00	44,456.00	-	-	231,755.00
Catmon	187,299.00	44,456.00	-	-	231,755.00
REGION VIII	35,698,077.50	-	-	-	35,598,077.50





REGION / PROVINCE / MUNICIPALITY	COST OF ASSISTANCE				
	DSWD TOTAL WITH AICS	LGUs	NGOs	OTHERS	GRAND TOTAL
Biliran	71,051.60	-	-	-	71,051.60
Naval	71,051.60	-	-	-	71,051.60
Eastern Samar	5,630,856.54	-	-	-	5,630,856.54
Arteche	795,159.43	-	-	-	795,159.43
Dolores	1,567,860.00	-	-	-	1,567,860.00
Jipapad	1,175,895.00	-	-	-	1,175,895.00
Maslog	177,952.11	-	-	-	177,952.11
Oras	1,913,990.00	-	-	-	1,913,990.00
Northern Samar	24,720,365.52	-	-	-	24,620,365.52
Biri	783,930.00	-	-	-	783,930.00
Bobon	620,000.00	-	-	-	620,000.00
Capul	700,000.00	-	-	-	700,000.00
Catarman	7,990,115.52	-	-	-	7,890,115.52
Lavezares	705,600.00	-	-	-	705,600.00
Lope de Vega	1,050,000.00	-	-	-	1,050,000.00
San Antonio	783,930.00	-	-	-	783,930.00
San Vicente	533,000.00	-	-	-	533,000.00
Catubig	3,861,500.00	-	-	-	3,861,500.00
Laoang	1,567,860.00	-	-	-	1,567,860.00
Lapinig	1,158,450.00	-	-	-	1,158,450.00
Las Navas	1,235,680.00	-	-	-	1,235,680.00
Mapanas	1,390,140.00	-	-	-	1,390,140.00
Palapag	772,300.00	-	-	-	772,300.00
San Roque	1,567,860.00	-	-	-	1,567,860.00
Western Samar	5,272,623.84	-	-	-	5,272,623.84
Calbayog City	1,036,000.00	-	-	-	1,036,000.00
Gandara	1,400,000.00	-	-	-	1,400,000.00
San Jorge	1,693,653.90	-	-	-	1,693,653.90
Santa Margarita	1,142,969.94	-	-	-	1,142,969.94
Southern Leyte	3,180.00	-	-	-	3,180.00
Bontoc	3,180.00	-	-	-	3,180.00
REGION X	-	850,000.00	-	-	850,000.00
Misamis Occidental	-	850,000.00	-	-	850,000.00
Ozamis City	-	850,000.00	-	-	850,000.00
*	· · ·				Source: DSWD FOs

Source: DSWD FOs



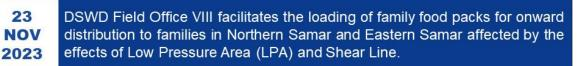


Annex G. Photo Documentation

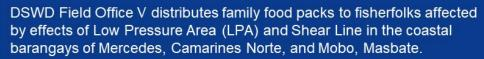
23

NOV

2023















22

NOV

2023

DSWD Field Office VII distributes family food packs to the families in Catmon, Cebu who are affected by the effects of Low Pressure Area (LPA) and Shear Line.



DSWD Field Office VIII distributes family food packs to the families in Brgy. Tawagan, Brgy. Concepcion and Brgy. Cagsalay in Arteche, Eastern Samar who are affected by the effects of Low Pressure Area (LPA) and Shear Line.







22 NOV 2023

22

NOV

2023

DSWD Field Office VIII distributes family food packs to the families in Jipapad, Eastern Samar who are affected by the effects of Low Pressure Area (LPA) and Shear Line.



DSWD Field Office V distributes family food packs farmers in Irosin, Sorsogon affected by effects of Low Pressure Area (LPA) and Shear Line.









DSWD Field Office V distributes family food packs to affected fisherfolks in Prieto Diaz, Sorsogon due to the effects of Low Pressure Area (LPA) and Shear Line.



21 NOV 2023

DSWD Field Office VI, in coordination with the MSWDO of Mambusao, Capiz, distributes family food packs to the families in Mambusao, Capiz who are affected by the effects of Low Pressure Area (LPA) and Shear Line.









The Disaster Response Operations Monitoring and Information Center (DROMIC) of DSWD-DRMB is closely coordinating with the concerned DSWD FOs for significant disaster response updates and assistance provided.

Prepared by:

Released by:

JEM ERIC F. FAMORCAN AARON JOHN B. PASCUA EZEQUIEL S. MACALANDA MARIE JOYCE G. RAFANAN MISHAEL JAN D. BATACLAN JOANNA YSABELLA S. TINGIN BERNADETTE PAZ D. FAJARDO JAN ERWIN ANDREW I. ONTANILLAS **RODEL V. CABADDU**